

Volvo Trucks. Driving Progress

# FORESTRY & TIMBER

SOLUTIONS FOR YOUR TRANSPORT BUSINESS




# Adapting to the wild.

Tight spaces, minimal clearance, poor road surfaces and challenging gradients – you've seen it all. Transporting timber, wood chip and forestry products requires skill and precision from you and your equipment.



## I-Shift with crawler gears.

Get excellent startability even fully loaded – and secure full control of your power at really low speeds. With the I-Shift with crawler gears, you don't have to compromise on either fuel economy or startability. You can have both. Just choose a faster rear axle ratio, which allows you to maintain cruising speed at much lower revs when you're driving on decent roads. It's more comfortable and better for your fuel efficiency.



# Volvo Dynamic Steering the way you like it.

Are you looking for perfect stability and control at all speeds, combined with less strain on your shoulders? Or do you want assistance to avoid skidding and unintentional lane changes? Take a closer look at Volvo Dynamic Steering. It brings you all that. And it even offers remote steering control that can help you cut cycle times significantly.



# Traction control.

The driver interface puts you in detailed control of the load on each axle, the bogie press function and all your differentials. Just turn the traction control clockwise to get a better grip.

Want to know more about Volvo Trucks solution? Contact your local dealer or check out **VOLVOTRUCKS.COM** 

# Volvo FH16

- Up to 610 hp
- 325 tonnes GCW



## ENGINES

16 Litre	Max power (hp)	Max torque (Nm)
397 – 551 kW	550 - 610	2500 - 2800
GEARBOXES		
Top gear	Engine torque (Nm)	GCW approval (tonnes)
Direct	2800	60
Overdrive	3050 - 3550	100

#### **Tractor axle configurations** <del>.</del> -<del>.</del> ----4×2 6×2 6×2 6×4 8×4 (pusher (tag axle) (pusher axle) axle) P **Rigid axle configurations** 6×2 6×4 4×2 (tag axle) 00 000 .... .... 000 8×2 8×4 8×4 8×4 8×2 (dual front (tridem) (dual front (tridem (tridem

axles)

pusher . axle)

000

10×4

axle)

tag axle)

(dual front

axles, tag

# Volvo FH

- Up to 520 hp
- I-Shift with crawler gears

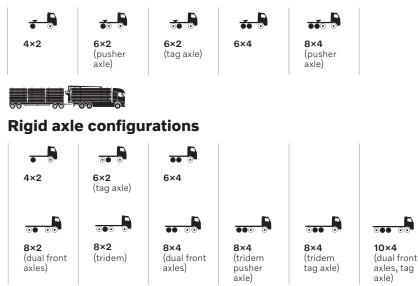


ENGINES				
13 Litre	Max power (hp)	Max torque (Nm)		
309 – 397 kW	400 - 520	2000 - 2400		
GEARBOXES				
Top gear	Engine torque (Nm)	GCW approval (tonnes)		
Direct	2400 - 2600	44 – 100		
Overdrive	2600 - 2800	80 – 100		



axles)

### **Tractor axle configurations**



## Volvo FMX

- Great ground clearance
- Driven front axle



#### ENGINES

11/13 Litre	Max power (hp)	Max torque (Nm)		
243 – 397 kW	330 - 520	1650 - 2400		
GEARBOXES				
Top gear	Engine torque (Nm)	GCW approval (tonnes)		
Direct	2400 - 2600	44 -100		
Overdrive	2600	100		

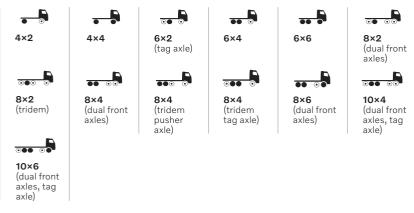
#### 

#### **Tractor axle configurations**



### 

### **Rigid axle configurations**



 $\bullet$  = Drive axle.

• = Non-driven axle (tag, pusher or front axle).

Some of the equipment shown or mentioned may only be available as options or accessories and may vary from one country to another in accordance with local legislation. Your Volvo dealer will be happy to provide you with more detailed information. Colours may vary somewhat owing to the limitations of the printing process. We reserve the right to alter product specifications without prior notification.

